
### REPORT ON AUDIT OF FINANCIAL STATEMENTS

For the Year Ended June 30, 2023 (with comparable totals for 2022)

### **TABLE OF CONTENTS**

		<u>PAGE</u>
INDEP	PENDENT AUDITOR'S REPORT	1-3
FINAN	ICIAL STATEMENTS	
	Statement of Financial Position	4
	Statement of Activities	5
	Statement of Cash Flows	6-7
	Statement of Functional Expenses	8
NOTE	S TO FINANCIAL STATEMENTS	9-23
	NAL ACCOUNTING AND MINISTRATIVE CONTROL AND COMPLIANCE	
	Independent Auditor's Report on Internal Control Over Financial Reporting and on Compliance and Other Matters Based on an Audit of Financial Statements Performed in Accordance with Government Auditing Standards	24-25
	Independent Auditor's Report on Compliance for Each State Project and on Internal Control Over Compliance Required by Chapter 10.650, <i>Rules of the Auditor General</i>	26-27
	Schedule of Findings and Questioned Costs	28-29
SUPPI	LEMENTARY INFORMATION	
	Schedule of Expenditures of State Financial Assistance	30
	Notes to Schedule of Expenditures of State Financial Assistance	31



### Holyfield & Thomas, LLC

Certified Public Accountants & Advisors

125 Butler Street • West Palm Beach, FL 33407 (561) 689-6000 • Fax (561) 689-6001 • www.holyfieldandthomas.com

#### INDEPENDENT AUDITOR'S REPORT

To the Board of Directors of The Children's Place at Home Safe, Inc. Lake Worth, Florida

#### **Opinion**

We have audited the accompanying financial statements of The Children's Place at Home Safe, Inc. (a nonprofit organization d/b/a HomeSafe), which comprise the statement of financial position as of June 30, 2023, and the related statements of activities, cash flows, and functional expenses for the year then ended, and the related notes to the financial statements.

In our opinion, the financial statements referred to above present fairly, in all material respects, the financial position of The Children's Place at Home Safe, Inc. as of June 30, 2023, and the changes in its net assets and its cash flows for the year then ended in accordance with accounting principles generally accepted in the United States of America.

#### **Basis for Opinion**

We conducted our audit in accordance with auditing standards generally accepted in the United States of America and the standards applicable to the financial audits contained in *Government Auditing Standards*, issued by the Comptroller General of the United States. Our responsibilities under those standards are further described in the Auditor's Responsibilities for the Audit of the Financial Statements section of our report. We are required to be independent of The Children's Place at Home Safe, Inc. and to meet our other ethical responsibilities, in accordance with relevant ethical requirements relating to our audit. We believe that the audit evidence we have obtained is sufficient and appropriate to provide a basis for our audit opinion

#### Responsibilities of Management for the Financial Statements

Management is responsible for the preparation and fair presentation of these financial statements in accordance with accounting principles generally accepted in the United States of America; and for the design, implementation, and maintenance of internal control relevant to the preparation and fair presentation of financial statements that are free from material misstatement, whether due to fraud or error.

In preparing the financial statements, management is required to evaluate whether there are conditions or events, considered in the aggregate, that raise substantial doubt about The Children's Place at Home Safe, Inc.'s ability to continue as a going concern within one year after the date that the financial statements are available to be issued.

#### Auditor's Responsibilities for the Audit of the Financial Statements

Our objectives are to obtain reasonable assurance about whether the financial statements as a whole are free from material misstatement, whether due to fraud or error, and to issue an auditor's report that includes our opinion. Reasonable assurance is a high level of assurance but is not absolute assurance and therefore is not a guarantee that an audit conducted in accordance with generally accepted auditing standards and *Government Auditing Standards* will always detect a material misstatement when it exists. The risk of not detecting a material misstatement resulting from fraud is higher than for one resulting from error, as fraud may involve collusion, forgery, intentional omissions, misrepresentations, or the override of internal control. Misstatements are considered material if there is a substantial likelihood that, individually or in the aggregate, they would influence the judgment made by a reasonable user based on the financial statements.

In performing an audit in accordance with generally accepted auditing standards and *Government Auditing Standards*, we:

- Exercise professional judgment and maintain professional skepticism throughout the audit.
- Identify and assess the risks of material misstatement of the financial statements, whether due
  to fraud or error, and design and perform audit procedures responsive to those risks. Such
  procedures include examining, on a test basis, evidence regarding the amounts and disclosures
  in the financial statements.
- Obtain an understanding of internal control relevant to the audit in order to design audit
  procedures that are appropriate in the circumstances, but not for the purpose of expressing an
  opinion on the effectiveness of The Children's Place at Home Safe, Inc.'s internal control.
  Accordingly, no such opinion is expressed.
- Evaluate the appropriateness of accounting policies used and the reasonableness of significant accounting estimates made by management, as well as evaluate the overall presentation of the financial statements.
- Conclude whether, in our judgment, there are conditions or events, considered in the aggregate, that raise substantial doubt about The Children's Place at Home Safe, Inc.'s ability to continue as a going concern for a reasonable period of time.

We are required to communicate with those charged with governance regarding, among other matters, the planned scope and timing of the audit, audit findings, and certain internal control related matters that we identified during the audit.

#### Other Reporting Required by Government Auditing Standards

In accordance with *Government Auditing Standards*, we have also issued our report dated December 28, 2023, on our consideration of The Children's Place at Home Safe, Inc.'s internal control over financial reporting and on our tests of its compliance with certain provisions of laws, regulations, contracts, and grant agreements and other matters. The purpose of that report is to solely describe the scope of our testing of internal control over financial reporting and compliance and the results of that testing, and not to provide an opinion on the effectiveness of The Children's Place at Home Safe, Inc.'s internal control over financial reporting or on compliance. That report is an integral part of an audit performed in accordance with *Government Auditing Standards* in considering The Children's Place at Home Safe, Inc.'s internal control over financial reporting and compliance.

#### Other Matters

#### Supplementary Information

Our audit was conducted for the purpose of forming an opinion on the financial statements as a whole. The accompanying schedule of expenditures of state financial assistance, as required by the Florida Single Audit Act, is presented for purposes of additional analysis and is not a required part of the financial statements. The schedule of expenditures of state financial assistance are the responsibility of management and were derived from and relate directly to the underlying accounting and other records used to prepare the financial statements. The information has been subjected to the auditing procedures applied in the audit of the financial statement and certain additional procedures, including comparing and reconciling such information directly to the underlying accounting and other records used to prepare the financial statements or to the financial statements themselves, and other additional procedures in accordance with auditing standards generally accepted in the United States of America. In our opinion, the Supplementary Information including the schedule of expenditures of state financial assistance are fairly stated, in all material respects, in relation to the financial statements as a whole.

#### Report on Summarized Comparative Information

Halyfield + Thamas, LLC

We have previously audited The Children's Place at Home Safe, Inc.'s 2022 financial statements, and we expressed our unmodified audit opinion on those audited financial statements in our report dated December 13, 2022. In our opinion, the summarized comparative information presented herein as of and for the year ended June 30, 2022, is consistent, in all material respects, with the audited financial statements from which it has been derived.

West Palm Beach, Florida December 28, 2023

### STATEMENT OF FINANCIAL POSITION

As of June 30, 2023

(with comparable totals for 2022)

	Without Donor	r With Donor Restrictions	2023 Totals	2022 Totals
ASSETS				
Current assets: Cash and cash equivalents Certificates of deposit Accounts receivable Pledges receivable, current portion Beneficial interest in trust, current portion Prepaid expenses	\$ 75,362 - 1,190,607 50,623 - 662,880	500,000 - 1,233,000 -	\$ 364,816 500,000 1,190,607 1,283,623 - 662,880	\$ 3,308,308 - 1,126,905 1,360,590 141,261 628,219
Total current assets	1,979,472		4,001,926	6,565,283
Non-current assets: Pledges receivable Deposits Investments Investment in deferred compensation plan Beneficial interest in trusts Property and equipment, net Right-of-use assets: Operating leases, net	34,333 1,775,611 53,307 - 17,043,987	5,104,881 - 121,413 -	3,409,800 34,333 6,880,492 53,307 121,413 17,043,987	4,763,521 28,554 2,563,179 39,351 102,281 15,742,559
Total assets	\$ 21,064,549		\$ 31,723,097	\$ 29,804,728
LIABILITIES AND NET ASSETS  Current liabilities:    Accounts payable    Accrued expenses    Note payable    Line of credit    Other liabilities Lease obligations:    Operating leases	\$ 146,799 408,727 615,190 - 45,826 122,937	- - - - -	\$ 146,799 408,727 615,190 - 45,826 122,937	\$ 134,265 619,465 585,688 - 242,362
Total current liabilities	1,339,479	-	1,339,479	1,581,780
Long-term liabilities: Obligation under deferred compensation plan Lease obiligations: Operating leases	53,307 57,488		53,307 57,488	39,351
Total long-term liabilities	110,795	_	110,795	39,351
Total liabilities	1,450,274	<u>-</u>	1,450,274	1,621,131
Net assets	19,614,275		30,272,823	28,183,597
Total liabilities and net assets	\$ 21,064,549		\$ 31,723,097	\$ 29,804,728

See accompanying notes to financial statements.

#### STATEMENT OF ACTIVITIES

#### For the Year Ended June 30, 2023

(with comparable totals for 2022)

	Without Donor Restrictions	With Donor Restrictions	2023 Totals	2022 Totals
Operating activities: Revenues and support:				
Program service Grants Contributions	\$ 10,510,131 665,383 213,630	\$ - - 412,661	\$ 10,510,131 665,383 626,291	\$ 9,005,740 1,167,701 772,253
Special event revenue Other income	775,606 54,201	<u>-</u>	775,606 54,201	629,511 40,029
Total revenues and support	12,218,951	412,661	12,631,612	11,615,234
Net assets released from restrictions	436,829	(436,829)	-	
	12,655,780	(24,168)	12,631,612	11,615,234
Expenses: Program services Supporting services:	10,622,617	-	10,622,617	9,632,946
Management and general Fundraising	940,556 974,389	<u>-</u>	940,556 974,389	815,261 941,562
Total expenses	12,537,562		12,537,562	11,389,769
Change in net assets from operations	118,218	(24,168)	94,050	225,465
Non-operating activities: Contributions Investment income, net	- 44,017	1,671,918 53,237	1,671,918 97,254	3,642,897 38,668
Realized and change in unrealized gain (loss) Change in value of	(18,355)	223,637	205,282	(341,262)
beneficial interest in trusts		20,160	20,160	(21,036)
Total non-operating support	25,662	1,968,952	1,994,614	3,319,267
Net assets released from restrictions	1,883,226	(1,883,226)		
	1,908,888	85,726	1,994,614	3,319,267
Gain (loss) on sale of assets	562		562	11,947
Change in net assets	2,027,668	61,558	2,089,226	3,556,679
Net assets, beginning	17,586,607	10,596,990	28,183,597	24,626,918
Net assets, end	\$ 19,614,275	\$ 10,658,548	\$ 30,272,823	\$ 28,183,597

See accompanying notes to financial statements.

### STATEMENT OF CASH FLOWS

### For the Year Ended June 30, 2023

(with comparable totals for 2022)

Cash flows from operating activities:           Cash received from program services         \$ 10,436,170         \$ 8,538,350           Cash received from government grants and contracts         1,095,383         1,167,701           Cash received from contributions and support         2,133,052         2,156,578           Cash paid to suppliers and employees         (12,266,074)         (10,982,094)           Cash paid on operating leases         (122,444)         -           Interest paid         (1,835)         -           Other income         54,201         40,029           Interest and dividends received         97,254         56,920           Net cash provided by operating activities         797,484           Cash flows from investing activities:         797,484           Proceeds from sale of property and equipment         5,000         17,000           Purchase of property and equipment         (1,757,216)         (4,876,770)           Purchase of certificates of deposit         (500,000)         -           Purchase of investments         (8,945,071)         (137,958)           Net cash used in investing activities         (6,945,071)         (137,958)           Received from contributions restricted for endowment         750,000         -           Proceeds from contribu		2023	2022
Cash received from program services         \$ 10,436,170         \$ 8,538,350           Cash received from government grants and contracts         1,095,383         1,167,701           Cash received from contributions and support         2,133,052         2,156,578           Cash paid to suppliers and employees         (12,266,074)         (10,982,094)           Cash paid on operating leases         (122,444)         -           Interest paid         (1,835)         -           Other income         54,201         40,029           Interest and dividends received         97,254         56,920           Net cash provided by operating activities         1,425,707         977,484           Cash flows from investing activities:         -         97,254         56,920           Proceeds from sale of property and equipment         5,000         17,000           Purchase of property and equipment         (1,757,216)         (4,876,770)           Proceeds from sale of investments         2,833,040         3,566,175           Purchase of certificates of deposit         (500,000)         -           Purchase of investments         (6,945,071)         (137,958)           Net cash used in investing activities:         750,000         -           Proceeds from contributions restricted for capital campaign	Cash flows from operating activities:		
Cash received from government grants and contracts         1,095,383         1,167,701           Cash received from contributions and support         2,133,052         2,156,578           Cash paid to suppliers and employees         (12,266,074)         (10,982,094)           Cash paid on operating leases         (122,444)         -           Interest paid         (1,835)         -           Other income         54,201         40,029           Interest and dividends received         97,254         56,920           Net cash provided by operating activities         1,425,707         977,484           Cash flows from investing activities:         5,000         17,000           Purchase of property and equipment         5,000         17,000           Purchase of property and equipment         (1,757,216)         (4,876,770)           Proceeds from sale of investments         2,833,040         3,566,175           Purchase of certificates of deposit         (500,000)         -           Purchase of investments         (6,945,071)         (137,958)           Net cash used in investing activities         750,000         -           Proceeds from contribuitons restricted for endowment         750,000         -           Proceeds from contribuitons restricted for capital campaign         1,215,546 </td <td>·</td> <td>\$ 10,436,170</td> <td>\$ 8,538,350</td>	·	\$ 10,436,170	\$ 8,538,350
Cash paid to suppliers and employees         (12,266,074)         (10,982,094)           Cash paid on operating leases         (122,444)         -           Interest paid         (1,835)         -           Other income         54,201         40,029           Interest and dividends received         97,254         56,920           Net cash provided by operating activities         -           Proceeds from sale of property and equipment         5,000         17,000           Purchase of property and equipment         (1,757,216)         (4,876,770)           Proceeds from sale of investments         2,833,040         3,566,175           Purchase of certificates of deposit         (500,000)         -           Purchase of investments         (6,945,071)         (137,958)           Net cash used in investing activities         (6,364,247)         (1,431,553)           Cash flows from financing activities:         750,000         -           Proceeds from contributions restricted for endowment         750,000         -           Proceeds from contributions restricted for capital campaign         1,215,546         1,083,860           Proceeds from note payable         (585,688)         (522,057)           Net cash provided by financing activities         1,995,048         1,147,491 <td></td> <td></td> <td></td>			
Cash paid on operating leases Interest paid         (1,835)         -           Other income         54,201         40,029           Interest and dividends received         97,254         56,920           Net cash provided by operating activities         1,425,707         977,484           Cash flows from investing activities:         5,000         17,000           Purchase of property and equipment         (1,757,216)         (4,876,770)           Proceeds from sale of investments         2,833,040         3,566,175           Purchase of property and equipment         (500,000)         -           Purchase of investments         (6,945,071)         (137,958)           Purchase of investments         (6,945,071)         (137,958)           Net cash used in investing activities         (6,364,247)         (1,431,553)           Cash flows from financing activities:         750,000         -           Proceeds from contributions restricted for endowment         750,000         -           Proceeds from mote payable         615,190         585,688           Payment on note payable         (585,688)         (522,057)           Net cash provided by financing activities         1,995,048         1,147,491           Net change in cash and cash equivalents         (2,943,492)         693,4	Cash received from contributions and support	2,133,052	2,156,578
Interest paid	Cash paid to suppliers and employees	(12,266,074)	(10,982,094)
Other income Interest and dividends received         54,201 year.         40,029 year.           Interest and dividends received         97,254 year.         56,920 year.           Net cash provided by operating activities:         1,425,707 year.         977,484 year.           Cash flows from investing activities:         2         800 year.         17,000 year.           Proceeds from sale of property and equipment year.         (1,757,216) year.         (4,876,770) year.         (4,876,770) year.         17,000 year. <t< td=""><td></td><td>, , ,</td><td>-</td></t<>		, , ,	-
Interest and dividends received         97,254         56,920           Net cash provided by operating activities         1,425,707         977,484           Cash flows from investing activities:         5,000         17,000           Purchase of property and equipment         (1,757,216)         (4,876,770)           Proceeds from sale of investments         2,833,040         3,566,175           Purchase of certificates of deposit         (500,000)         -           Purchase of investments         (6,945,071)         (137,958)           Net cash used in investing activities         (6,364,247)         (1,431,553)           Cash flows from financing activities:         750,000         -           Proceeds from contribuitons restricted for endowment         750,000         -           Proceeds from contributions restricted for capital campaign         1,215,546         1,083,860           Proceeds from note payable         615,190         585,688           Payment on note payable         (585,688)         (522,057)           Net cash provided by financing activities         1,995,048         1,147,491           Net change in cash and cash equivalents         (2,943,492)         693,422           Cash and cash equivalents, beginning         3,308,308         2,614,886		· · · /	-
Net cash provided by operating activities         1,425,707         977,484           Cash flows from investing activities:         5,000         17,000           Proceeds from sale of property and equipment         (1,757,216)         (4,876,770)           Proceeds from sale of investments         2,833,040         3,566,175           Purchase of certificates of deposit         (500,000)         -           Purchase of investments         (6,945,071)         (137,958)           Net cash used in investing activities         (6,364,247)         (1,431,553)           Cash flows from financing activities:         750,000         -           Proceeds from contributions restricted for endowment         750,000         -           Proceeds from contributions restricted for capital campaign         1,215,546         1,083,860           Proceeds from note payable         615,190         585,688           Payment on note payable         (585,688)         (522,057)           Net cash provided by financing activities         1,995,048         1,147,491           Net change in cash and cash equivalents         (2,943,492)         693,422           Cash and cash equivalents, beginning         3,308,308         2,614,886			
Cash flows from investing activities: Proceeds from sale of property and equipment Purchase of property and equipment Proceeds from sale of investments Proceeds from sale of investments Purchase of certificates of deposit Purchase of investments (500,000) Purchase of investments (6,945,071) Purchase of investments (6,945,071)  Ret cash used in investing activities  Cash flows from financing activities: Proceeds from contributions restricted for endowment Proceeds from contributions restricted for capital campaign Proceeds from note payable Payment on note payable Payment on note payable Payment on note payable Payment on set payable Paya	Interest and dividends received	97,254	56,920
Proceeds from sale of property and equipment         5,000         17,000           Purchase of property and equipment         (1,757,216)         (4,876,770)           Proceeds from sale of investments         2,833,040         3,566,175           Purchase of certificates of deposit         (500,000)         -           Purchase of investments         (6,945,071)         (137,958)           Net cash used in investing activities         (6,364,247)         (1,431,553)           Cash flows from financing activities:         750,000         -           Proceeds from contribuitons restricted for endowment         750,000         -           Proceeds from note payable         615,190         585,688           Payment on note payable         (585,688)         (522,057)           Net cash provided by financing activities         1,995,048         1,147,491           Net change in cash and cash equivalents         (2,943,492)         693,422           Cash and cash equivalents, beginning         3,308,308         2,614,886	Net cash provided by operating activities	1,425,707	977,484
Proceeds from sale of property and equipment         5,000         17,000           Purchase of property and equipment         (1,757,216)         (4,876,770)           Proceeds from sale of investments         2,833,040         3,566,175           Purchase of certificates of deposit         (500,000)         -           Purchase of investments         (6,945,071)         (137,958)           Net cash used in investing activities         (6,364,247)         (1,431,553)           Cash flows from financing activities:         750,000         -           Proceeds from contribuitons restricted for endowment         750,000         -           Proceeds from note payable         615,190         585,688           Payment on note payable         (585,688)         (522,057)           Net cash provided by financing activities         1,995,048         1,147,491           Net change in cash and cash equivalents         (2,943,492)         693,422           Cash and cash equivalents, beginning         3,308,308         2,614,886	Cook flows form invocation and this		
Purchase of property and equipment         (1,757,216)         (4,876,770)           Proceeds from sale of investments         2,833,040         3,566,175           Purchase of certificates of deposit         (500,000)         -           Purchase of investments         (6,945,071)         (137,958)           Net cash used in investing activities         (6,364,247)         (1,431,553)           Cash flows from financing activities:         750,000         -           Proceeds from contributions restricted for endowment         750,000         -           Proceeds from note payable         615,190         585,688           Payment on note payable         (585,688)         (522,057)           Net cash provided by financing activities         1,995,048         1,147,491           Net change in cash and cash equivalents         (2,943,492)         693,422           Cash and cash equivalents, beginning         3,308,308         2,614,886		5,000	17,000
Proceeds from sale of investments         2,833,040         3,566,175           Purchase of certificates of deposit         (500,000)         -           Purchase of investments         (6,945,071)         (137,958)           Net cash used in investing activities         (6,364,247)         (1,431,553)           Cash flows from financing activities:         750,000         -           Proceeds from contributions restricted for endowment         750,000         -           Proceeds from contributions restricted for capital campaign         1,215,546         1,083,860           Proceeds from note payable         615,190         585,688           Payment on note payable         (585,688)         (522,057)           Net cash provided by financing activities         1,995,048         1,147,491           Net change in cash and cash equivalents         (2,943,492)         693,422           Cash and cash equivalents, beginning         3,308,308         2,614,886			,
Purchase of certificates of deposit Purchase of investments  Net cash used in investing activities  Cash flows from financing activities: Proceeds from contribuitons restricted for endowment Proceeds from contributions restricted for capital campaign Proceeds from note payable Payment on note payable Net cash provided by financing activities  Net change in cash and cash equivalents  (500,000) (1,431,553)  750,000 - 750,000 - 1,215,546 1,083,860 Proceeds from note payable 615,190 585,688 (522,057) Net cash provided by financing activities 1,995,048 1,147,491 Net change in cash and cash equivalents  Cash and cash equivalents, beginning 3,308,308 2,614,886		,	,
Purchase of investments (6,945,071) (137,958)  Net cash used in investing activities (6,364,247) (1,431,553)  Cash flows from financing activities:  Proceeds from contributions restricted for endowment 750,000 -  Proceeds from contributions restricted for capital campaign 1,215,546 1,083,860  Proceeds from note payable 615,190 585,688  Payment on note payable (585,688) (522,057)  Net cash provided by financing activities 1,995,048 1,147,491  Net change in cash and cash equivalents (2,943,492) 693,422  Cash and cash equivalents, beginning 3,308,308 2,614,886			-
Cash flows from financing activities:  Proceeds from contribuitons restricted for endowment Proceeds from contributions restricted for capital campaign Proceeds from note payable Payment on note payable Payment on note payable Net cash provided by financing activities Net change in cash and cash equivalents  Cash and cash equivalents, beginning  Cash and cash equivalents, beginning  Proceeds from contributions restricted for endowment 750,000 - 1,215,546 1,083,860 1,215,546 1,083,860 1,585,688 1,595,048 1,147,491 1,995,048 1,147,491 1,995,048 1,147,491 1,995,048 1,147,491 1,995,048 1,147,491 1,995,048 1,147,491 1,995,048 1,147,491 1,995,048 1,147,491 1,995,048 1,147,491 1,995,048 1,147,491	·		(137,958)
Proceeds from contribuitons restricted for endowment Proceeds from contributions restricted for capital campaign Proceeds from note payable Payment on note payable Net cash provided by financing activities Net change in cash and cash equivalents  Cash and cash equivalents, beginning  750,000 - 1,083,860 1,083,860 615,190 585,688 (522,057) 1,995,048 1,147,491 1,995,048 1,147,491 1,995,048 1,147,491 1,995,048 1,147,491 1,995,048 1,147,491 1,995,048 1,147,491 1,995,048 1,147,491 1,995,048 1,147,491	Net cash used in investing activities	(6,364,247)	(1,431,553)
Proceeds from contribuitons restricted for endowment Proceeds from contributions restricted for capital campaign Proceeds from note payable Payment on note payable Net cash provided by financing activities Net change in cash and cash equivalents  Cash and cash equivalents, beginning  750,000 - 1,083,860 1,083,860 615,190 585,688 (522,057) 1,995,048 1,147,491 1,995,048 1,147,491 1,995,048 1,147,491 1,995,048 1,147,491 1,995,048 1,147,491 1,995,048 1,147,491 1,995,048 1,147,491 1,995,048 1,147,491	Cash flows from financing activities:		
Proceeds from contributions restricted for capital campaign         1,215,546         1,083,860           Proceeds from note payable         615,190         585,688           Payment on note payable         (585,688)         (522,057)           Net cash provided by financing activities         1,995,048         1,147,491           Net change in cash and cash equivalents         (2,943,492)         693,422           Cash and cash equivalents, beginning         3,308,308         2,614,886	<u> </u>	750 000	_
Proceeds from note payable         615,190         585,688           Payment on note payable         (585,688)         (522,057)           Net cash provided by financing activities         1,995,048         1,147,491           Net change in cash and cash equivalents         (2,943,492)         693,422           Cash and cash equivalents, beginning         3,308,308         2,614,886			1.083.860
Payment on note payable         (585,688)         (522,057)           Net cash provided by financing activities         1,995,048         1,147,491           Net change in cash and cash equivalents         (2,943,492)         693,422           Cash and cash equivalents, beginning         3,308,308         2,614,886			, ,
Net change in cash and cash equivalents (2,943,492) 693,422  Cash and cash equivalents, beginning 3,308,308 2,614,886	· ·	(585,688)	(522,057)
Cash and cash equivalents, beginning 3,308,308 2,614,886	Net cash provided by financing activities	1,995,048	1,147,491
	Net change in cash and cash equivalents	(2,943,492)	693,422
Cash and cash equivalents, end         \$ 364,816         \$ 3,308,308	Cash and cash equivalents, beginning	3,308,308	2,614,886
	Cash and cash equivalents, end	\$ 364,816	\$ 3,308,308

### STATEMENT OF CASH FLOWS

### For the Year Ended June 30, 2023

(with comparable totals for 2022)

	2023	2022
Reconciliation of change in net assets to net cash provided by operating activities:		
Change in net assets	\$ 2,089,226	\$ 3,556,679
Adjustment to reconcile change in net assets to net cash provided by operating activities:	(005,000)	0.44.000
Realized and change in unrealized loss (gain)	(205,282)	341,262
Change in value of beneficial interest in trusts	(20,160)	21,036
Bad debt	5,636	-
Depreciation	451,350	367,840
Lease expense	114,107	(44.047)
Loss (gain) on sale of assets	(562)	(11,947)
Decrease (increase) in certain assets:	(00.000)	(407.000)
Accounts receivable	(69,338)	(467,390)
Pledges receivable	812,085	(317,315)
Prepaid expenses	(34,661)	(72,794)
Deposits	(5,779)	(5,122)
Beneficial interest in trusts	142,289	=
Increase (decrease) in certain liabilities:	40 500	(00.475)
Accounts payable	12,532	(22,475)
Accrued expenses	(210,736)	48,756
Other liabilities	(196,536)	(26,236)
Operating lease obligations	(111,521)	-
Contributions restricted for capital campaign	(1,566,200)	(1,795,524)
Contributions restricted for endowment	219,257	(639,286)
Net cash provided by operating activities	\$ 1,425,707	\$ 977,484

# THE CHILDREN'S PLACE AT HOME SAFE, INC. d/b/a HOMESAFE STATEMENT OF FUNCTIONAL EXPENSES

#### For the Year Ended June 30, 2023

(with comparable totals for 2022)

		F	Program Service	es					
	SafetyNet	Healthy Beginnings	Specialized Therapeutic Group Homes	Independent Living Program	Total Program Services	Management and General	Fundraising	2023 Totals	2022 Totals
Personnel expenses:									
Salaries and wages	\$ 222,479	\$ 2,637,471	\$ 3,444,440	\$ 65,693	\$ 6,370,083	\$ 405,054	\$ 474,130	\$ 7,249,267	\$ 6,597,402
Payroll taxes	18,070	202,705	260,562	4,879	486,216	34,856	34,291	555,363	486,079
Employee benefits	40,715	370,043	473,941	9,911	894,610	91,186	38,328	1,024,124	940,201
Total personnel expenses	281,264	3,210,219	4,178,943	80,483	7,750,909	531,096	546,749	8,828,754	8,023,682
Advertising	_	4,479	_	-	4,479	9,040	8,388	21,907	19,327
Appreciation	60		3,604	-	3,823	25,883	13,608	43,314	52,124
Bad debt expense	-	_	-	4,634	4,634	-	1,002	5,636	-
Individual assistance	2,168	37,596	151,221	7,054	198,039	3,223	-	201,262	207,380
Insurance	12,438	177,810	259,703	3,576	453,527	59,526	16,169	529,222	420,061
Other expenses	1,549	4,715	49,743	4,390	60,397	9,058	16,851	86,306	108,459
Professional fees	46,560	87,462	212,862	1,561	348,445	82,984	150,290	581,719	625,984
Recruiting and retention	-	4,355	928	797	6,080	33,094	87	39,261	29,499
Rent	468	203,978	120,066	468	324,980	3,260	24,856	353,096	332,959
Repairs and maintenance	9,533	60,495	137,304	13,483	220,815	40,795	10,011	271,621	243,564
Service charges	-	144	1,745	-	1,889	25,291	11,587	38,767	28,053
Supplies	13,533	92,598	273,329	2,282	381,742	20,720	94,247	496,709	396,659
Travel and entertainment	17,832	47,711	45,943	946	112,432	11,715	68,007	192,154	153,574
Utilities	9,476	130,010	173,025	16,741	329,252	58,310	8,922	396,484	380,604
Depreciation	2,953	54,208	330,409	33,604	421,174	26,561	3,615	451,350	367,840
Total expenses	\$ 397,834	\$ 4,115,939	\$ 5,938,825	\$ 170,019	\$10,622,617	\$ 940,556	\$ 974,389	\$12,537,562	\$11,389,769

See accompanying notes to financial statements.

For the Year Ended June 30, 2023

#### 1. Organization and Summary of Significant Accounting Policies

Organization and Nature of Activities: Since 1979, The Children's Place at Home Safe, Inc. (d/b/a "HomeSafe") has been serving Palm Beach County and South Florida's most vulnerable citizens – victims of child abuse and domestic violence. HomeSafe offers comprehensive protection, prevention, and intervention programs to prepare children and families for safer, more productive lives. It is nationally accredited by the Council on Accreditation (COA) and certified by Nonprofits First, signifying compliance with standards of excellence in operations and management. Annually, HomeSafe serves more than 14,000 children and families. HomeSafe is the only agency in Palm Beach County offering a complete array of mental health services for victims of childhood trauma through Specialized Therapeutic Group Care via residential programs. HomeSafe is the exclusive entry agency (for newborns to age 5) for Healthy Beginnings, a program of the Children's Services Council of Palm Beach County.

**Financial Statement Presentation:** Under Financial Accounting Standards Board (FASB) Accounting Standards Codification (ASC) 958-205, *Presentation of Financial Statements*, HomeSafe reports information regarding its financial position and activities according to two classes of net assets described as follows:

<u>Net Assets Without Donor Restrictions:</u> includes those net assets whose use is not restricted by donors, even though their use may be limited in other respects, such as by contract or by board designation. Changes in net assets arising from exchange transaction (except income and gains on assets that are restricted by donors or by law) are included in the net assets without donor restrictions.

<u>Net Assets With Donor Restrictions</u>: are those subject to donor-imposed restrictions. Some donor-imposed restrictions are temporary in nature, such as those that will be met by the passage of time or other event specified by the donor. Other donor-imposed restrictions are perpetual in nature, where the donor stipulates that resources be maintained in perpetuity.

**Basis of Accounting:** The financial statements of HomeSafe have been prepared on the accrual basis of accounting in accordance with accounting principles generally accepted in the United States of America. Revenues are recognized when they are earned, and expenses are recognized when they are incurred.

**Estimates:** The preparation of financial statements in conformity with accounting principles generally accepted in the United States of America requires management to make estimates and assumptions that affect the reported amounts of assets and liabilities and disclosure of contingent assets and liabilities at the date of the financial statements and the reported amounts of revenues and expenses during the reporting period. Actual results could differ from those estimates.

**Cash and Cash Equivalents:** Cash and cash equivalents consist of cash held in checking and money market accounts, other than those held as a part of HomeSafe's investment portfolio.

**Accounts Receivable:** Accounts receivable consists of amounts due to HomeSafe under Medicaid, various state and local grants, United Way allocations, and other agencies. As of June 30, 2023, provisions for doubtful accounts were deemed unnecessary because the amounts are considered to be fully collectible.

#### For the Year Ended June 30, 2023

#### 1. Organization and Summary of Significant Accounting Policies, continued

**Unconditional Promises to Give:** Pledges receivable in the accompanying statement of financial position consist of donors' unconditional promises to give that are recognized as revenue and as receivable in the period the promise is received. Pledges receivable that are expected to be collected in more than one year beyond the financial statement date are discounted to net present value using a discount rate of approximately 8.25%, which is the prime rate as of June 30, 2023. As with the accounts receivable above, there is no allowance for uncollectible pledges receivable deemed necessary as of June 30, 2023.

**Prepaid Expenses:** Prepaid expenses represent costs incurred that benefit future periods. These costs include the following:

Prepaid insurance	\$ 635,020
Prepaid special events	20,000
Prepaid contracts and licenses	 7,860
	\$ 662,880

**Property and Equipment and Depreciation:** Property and equipment are recorded at cost for financial reporting purposes and depreciated using the straight-line method over the following useful lives:

Buildings and leasehold improvements	25-30 years
Furniture and equipment	5-15 years
Vehicles	5 years
Donated property	5-39 years

Generally, all expenditures for land, buildings, and equipment in excess of \$2,500 are capitalized. Exceptions to this policy result from requirements under grant agreements to capitalize property and equipment expenditures below the \$2,500 threshold. Expenditures for maintenance, repairs, and minor renewals are charged to operations as incurred. Donated assets are recorded at their fair market value as contributions without donor restrictions, in the absence of donor-imposed restrictions, at the date of donation.

**Impairment of Long-Lived Assets:** In accordance with the provision of FASB ASC 360-10, *Property, Plant, and Equipment*, HomeSafe reviews long-lived assets for impairment whenever events or changes in circumstances indicate the carrying amount of an asset may not be recoverable.

*Investments:* Investments are comprised of money market accounts, publicly-traded mutual funds, certificates of deposit, common stocks, and corporate bonds. The funds are invested for long-term investment return. Under FASB ASC 958-320, *Investments - Debt and Equity Securities*, investments in marketable securities with readily-determinable fair values are reported at their fair values in the statement of financial position, with the amount of unrealized gains or losses on investments not previously recognized shown in the statement of activities. Investment income includes interest and dividends of \$117,380, less investment fees of \$20,126.

For the Year Ended June 30, 2023

#### 1. Organization and Summary of Significant Accounting Policies, continued

**Revenues and support:** In accordance with FASB ASC 958-605, *Not-For-Profit Entities, Revenue Recognition*, contributions received are recorded as with or without donor restricted support depending on the existence and/or nature of any donor restrictions. Under the standard, contributions that are initially restricted as to time or use are required to be reported as support with donor restrictions and are later reclassified to net assets without donor restrictions upon expiration of the time or use restriction.

HomeSafe receives various grants from federal, local, and private agencies for program and supporting services. Grants on a cost reimbursement basis, including recoverable overhead, from governmental grants and other sources are deemed earned and recognized in the statement of activities when expenditures are made for the purpose specified. Funds that have been received but have not yet been expended for the purpose specified are reported as increases in net assets with donor restriction. Grants which are not awarded on a cost reimbursement basis are recorded as support in the year for which the grant was awarded and in which the conditions of the grant are met.

**Contributions:** All contributions are considered available for the general programs of HomeSafe, unless specifically restricted by the donor. Amounts received that are designated for future periods or restricted by the donor for specific purposes are reported as an increase in net assets with donor restrictions.

**Special Events:** HomeSafe recognizes special event revenue at the time of the event. Direct expenses such as venue fees, supplies, advertising, and indirect expenses such as salaries, insurance, other expenses, associated with these events and general fundraising and development are reflected on a functional basis in the statements of activities and functional expenses.

In-kind Contributions and Contributed Services: In-kind contributions are recognized as contributions in accordance with FASB ASC 958-605, Revenue Recognition, at their estimated fair value at date of donation. Non-monetary contributions are reported as support without donor restrictions unless explicit donor stipulations specify how the donated assets must be used. HomeSafe recognizes the fair value of contributed services received if such services (a) create or enhance non-financial assets or (b) require specialized skills that are provided by individuals possessing those skills and would typically need to be purchased if not contributed. In addition, HomeSafe receives services from a large number of volunteers who give significant amounts of their time to HomeSafe's programs, fundraising campaigns, and management; however, such services do not meet the criteria for financial statement recognition and are therefore not included herein. The total amount of in-kind contributions received during the year ended June 30, 2023, amounted to \$118,194. This amount is recognized as both support, under the caption of contributions in the statement of activities, and as rent in the statement of functional expenses. Rent is valued according to the market price of comparable space provided.

**Functional Allocation of Expenses:** The costs of providing the various programs and other activities have been summarized on a functional basis in the statement of functional expenses. Accordingly, certain costs have been allocated among the programs and activities benefited.

For the Year Ended June 30, 2023

#### 1. Organization and Summary of Significant Accounting Policies, continued

**Advertising Costs:** Advertising costs are expensed as incurred. Total expense for the year ended June 30, 2023 was \$28,931, and consisted of advertising and marketing expenses.

**Income Taxes:** HomeSafe is exempt from income taxes under Section 501(c)(3) of the Internal Revenue Code and has been classified as a publicly-supported organization that is not a private foundation under Section 509(a) of the Code. Income determined to be unrelated business taxable income (UBTI) would be taxable. There was no UBTI for the year ended June 30, 2023.

HomeSafe follows FASB ASC 740-10, *Accounting for Uncertainty in Income Taxes*. This pronouncement seeks to reduce the diversity in practice associated with certain aspects of measurement and recognition in accounting for income taxes. It prescribes a recognition threshold and measurement attribute for financial statement recognition and measurement of a tax position that an entity takes or expects to take in a tax return. An entity may only recognize or continue to recognize tax positions that meet a "more likely than not" threshold. HomeSafe assesses its income tax positions based on management's evaluation of the facts, circumstances, and information available at the reporting date. HomeSafe uses the prescribed more likely than not threshold when making its assessment. HomeSafe has not accrued any interest expense or penalties related to tax positions. There are currently no open Federal or State tax years under audit.

**Prior Year Summarized Information:** The financial statements include certain prior-year summarized comparative information in total but not by net asset class. Such information does not include sufficient detail to constitute a presentation in conformity with accounting principles generally accepted in the United States of America. Accordingly, such information should be read in conjunction with HomeSafe's financial statements for the year ended June 30, 2022, from which the summarized information was derived. Certain 2022 amounts may have been reclassified to conform to 2023 classifications. Such reclassifications would have no effect on the change in net assets as previously reported.

**Recently Adopted Accounting Policies:** As of July 1, 2022, HomeSafe adopted the provisions of FASB Accounting Standards Updated (ASU) No. 2016-02, *Leases* (Topic 842). ASU 2016-02 replaced existing leasing rules with a comprehensive lease measurement and recognition standard and expanded disclosure requirements. Under the new guidance, leases with terms of more than 12 months are required to be recognized in the statement of financial position as liabilities, with corresponding "right-of-use" assets. HomeSafe also elected to adopt ASU 2018-11, *Leases* (Topic 842) – Targeted Improvements. ASU 2018-11 amends ASC 842 so that entities may elect not to recast their comparative periods in transition. The ASU allows entities to change their date of initial application to the beginning of the period of adoption. In doing so, entities would apply Accounting Standards Codification – *Leases* (Topic 842) in the comparative periods and provide disclosures required by ASC 840 for periods that continue to be presented in accordance with ASC 840.

#### For the Year Ended June 30, 2023

#### 2. Program Services

The following is a description of current HomeSafe programs:

SafetyNet Offers a full spectrum of services for victims of domestic violence,

including year-round adult, teen, and child support groups, individual therapy, crisis intervention, preventive education, and court advocacy.

Healthy Beginnings Program screens, assesses and provides early intervention services to

at-risk children from birth to age five throughout Palm Beach County. It ensures identified needs are addressed through referrals to appropriate

providers in the county.

Specialized Therapeutic Provides an intensive, community-based, licensed residential group home setting for children and adolescents, ages 8 through 17,

group home setting for children and adolescents, ages 8 through 17, who have a moderate to severe emotional trauma. The program includes an array of mental health services that provide traumasensitive, innovative treatment to effectively respond to the complex and acute psychiatric and behavior issues brought about by the physical, sexual, and emotional childhood trauma. Also integrated into

programing is a comprehensive life skills component.

Independent Living Housing Provides safe, affordable housing for clients, ages 18-23, who Program (Pond Place) have "aged out" of foster care. In return for an apartment, clients make

have "aged out" of foster care. In return for an apartment, clients make a low monthly contribution. Clients must maintain their Post-secondary Education Services & Support (PESS) eligibility and follow the rules set by HomeSafe to stay in the program. A licensed clinical therapist works

with clients on an individualized treatment plan.

#### 3. Concentration of Credit Risk and Uncertainties

HomeSafe uses several financial institutions to maintain its cash, which at times may exceed FDIC insured limits. HomeSafe has not experienced any losses in such accounts and believes it is not exposed to any significant credit risks on such cash. As of June 30, 2023, HomeSafe had approximately \$171,400 uninsured deposits held in banks.

HomeSafe also holds investments in various accounts with financial and brokerage institutions. As of June 30, 2023, approximately 86% of HomeSafe's investments were held by one institution. Investment securities are exposed to various risks such as interest rate, market, and credit risk. Due to the level of risk associated with certain investment securities, it is at least reasonably possible that changes in the value of investment securities will occur in the near term and such changes could materially affect the amounts reported in the financial statements.

#### For the Year Ended June 30, 2023

#### 4. Liquidity and Availability of Resources

Financial assets available for general expenditure within one year, that is, without donor or other restrictions limiting their use within one year of the statement of financial position comprise the following:

Cash and cash equivalents	\$	75,362
Accounts receivable		1,190,607
Pledges receivable	_	50,623
Total financial assets available within one year	<u>\$</u>	1,316,592

In addition to financial assets currently available to meet general expenditures over the next 12 months, HomeSafe anticipates collecting sufficient support and revenue from its contracts with various state and local agencies and from its historically consistent stream of contributions to cover general expenditures not covered by donor-restricted resources. Some of HomeSafe

HomeSafe's endowment funds consist of donor-restricted contributions to be maintained in perpetuity and contributions restricted for the purpose of providing support to HomeSafe. The endowment is subject to annual appropriations determined at the discretion of the Board of Directors as described in Note 15.

Furthermore, management believes HomeSafe has sufficient financial assets, including \$1,775,611 in investments reserved for long-term purposes, plus a \$700,000 line of credit, which may be drawn upon in the event of unanticipated financial distress or an immediate liquidity need (see Note 11).

#### 5. Fair Value Measurements

FASB ASC 820-10, Fair Value Measurements and Disclosures, requires assets and liabilities carried at fair value be classified and disclosed in one of the following three categories:

Level 1 – Inputs to the valuation methodology are unadjusted quoted prices for identical assets or liabilities in active markets that HomeSafe has the ability to access.

Level 2 – Inputs other than quoted prices included in Level 1 that are observable for the asset or liability, either directly or indirectly, and

Level 3 – Inputs that are unobservable for the asset or liability.

The asset's or liability's fair value measurement level within the fair value hierarchy is based on the lowest level of any input that is significant to the fair value measurement. Valuation techniques used need to maximize the use of observable inputs and minimize the use of unobservable inputs.

Fair Value of Financial Instruments: The following methods and assumptions were used by HomeSafe in estimating fair value of financial instruments that are not disclosed under ASC 820.

Cash and cash equivalents – The carrying amount reported approximates fair value due to the short-term duration of the instrument.

Accounts receivable – The carrying amount approximates fair value due to the short-term of the receivables.

#### For the Year Ended June 30, 2023

#### 5. <u>Fair Value Measurements</u>, continued

Accounts payable, accrued expenses, and other liabilities – The carrying amounts reported approximate fair value due to the short-term duration of the instruments.

*Note Payable* – The carrying amount reported approximates fair value as the stated interest rates approximate market rates.

Items Measured at Fair Value on a Recurring Basis: The following is a description of the valuation methodologies used for assets measured at fair value. There have been no changes in the methodologies used as of June 30, 2023.

#### Investments:

*Money market accounts* – Valued the reported brokerage amounts.

Certificates of deposit – Valued at the quoted market prices by the custodian as of the close of business at year ended June 30, 2023.

*Mutual funds* – Valued at the quoted market prices or net asset value (NAV) by the custodian as of the close of business at year ended June 30, 2023.

Equity, Real Estate, and Fixed income securities – Valued at the quoted market prices by the custodian as of the close of business at year ended June 30, 2023.

*Pledges receivable* – Valued at the present value of estimated future cash flows, which approximate fair value due to an imputed interest rate used that approximates market rates.

Beneficial Interest in Trusts – Valued at the present value of estimated future cash flows, using the life expectancy of the income beneficiary and discounted at a rate approximating current market rates.

The following table sets forth by level, within the fair value hierarchy, HomeSafe's assets measured at fair value on a recurring basis as of June 30, 2023:

	Assets at Fair Value as of June 30, 2023			
	Level 1	Level 2	Level 3	<u>Total</u>
Investments:				
Money market accounts	\$ 302,078	\$ -	\$ -	\$ 302,078
Certificates of deposit	2,989,122	-	-	2,989,122
Fixed income securities	708,469	-	-	708,469
Mutual funds	562,580	-	-	562,580
Equity securities	2,174,611	-	-	2,174,611
Real estate securities	143,632			143,632
	6,880,492	-	-	6,880,492
Pledges receivable	-	_	4,693,423	4,693,423
Beneficial interest in trusts			121,413	<u>121,413</u>
	<u>\$ 6,880,492</u>	<u>\$</u>	<u>\$ 4,814,836</u>	<u>\$11,695,328</u>

#### For the Year Ended June 30, 2023

#### 5. Fair Value Measurements, continued

The table below sets forth a summary of changes in the fair value of HomeSafe's Level 3 assets, for the year ended June 30, 2023.

	Level 3 Assets as of June 30, 2023			
		Beneficial		
	Pledges	Interest		
	<u>Receivable</u>	<u>in Asset</u>		
Balance, beginning of year	\$ 6,124,111	\$ 243,542		
Change in value	-	20,160		
Discount adjustment	(237,876)	-		
Issuances	3,642,710	-		
Settlements	<u>(4,835,522</u> )	<u>(142,289</u> )		
Balance, end of year	<u>\$ 4,693,423</u>	<u>\$ 121,413</u>		

FASB ASC 820-10 requires disclosure of quantitative information about the unobservable inputs used to measure Level 3 assets and liabilities. The following table provides such information about these Level 3 instruments:

	Fair Value	Valuation Techniques	Unobservable Inputs
Pledges receivable	\$ 4,693,423	Discounted cash flows	Discount rate
Beneficial interest in assets	\$ 121,413	Third party valuation	Underlying Securities

HomeSafe had no other financial instruments with recurring fair value measurements.

#### 6. Accounts Receivable

Accounts receivable consist of the following as of June 30, 2023:

ChildNet, Inc.	\$	192,224
Children's Services Council		461,661
Medicaid/Managed Care		161,787
Palm Beach County		3,130
State of Florida, Office of Attorney General		20,828
Other Community Based Care Agencies		350,977
Total accounts receivable	<u>\$</u>	<u>1,190,607</u>

#### For the Year Ended June 30, 2023

#### 7. Pledges Receivable

Pledges receivable of HomeSafe represent unconditional promises to provide funding for certain programs and capital expenditures for subsequent years by individuals and foundations, and are recognized in the period the promise is received. Pledges receivable that are more than one year beyond the financial statement date are discounted to net present value using a discount rate of 8.25%, which was the bank prime rate as of June 30, 2022. Management believes that pledges receivable are fully collectible and, therefore, no allowance for uncollectible receivables was considered necessary.

Pledges receivable are collectible as follows:

Receivable in less than one year Receivable in one to five years More than five years	\$ 1,283,622 4,093,346 500,000
Total pledges receivable	5,876,968
Less present value discount	1,183,545
Pledges receivable, net	4,693,423
Less pledges receivable, current portion	1,283,623
Pledges receivable, non-current portion	<u>\$ 3,409,800</u>

#### 8. Property and Equipment

Property and equipment consist of the following as of June 30, 2023:

Land Buildings and leasehold improvements Furniture and equipment Vehicles Donated property	\$ 2,501,955 16,190,827 1,324,728 212,263 <u>98,060</u>
	20,479,562
Less accumulated depreciation	3,435,575
Construction in progress	<u>151,729</u>
Property and equipment, net	<u>\$ 17,043,987</u>

Construction in progress consisted of costs related to the Boca Campus Renovation Project. The anticipated completion date of Boca Campus Renovation Project is in 2024.

HomeSafe leases land in Lake Worth from Palm Beach County for \$1 a year under a lease that expires in 2025. Buildings were constructed on this land in prior years. Upon termination of the lease, HomeSafe must remove all personal property, removable fixtures, and equipment from the premises and surrender the premises to the County. Buildings and improvements for this property total \$1,529,855. Accumulated depreciation on these buildings and improvements was \$1,101,351 as of June 30, 2023.

#### For the Year Ended June 30, 2023

#### 9. <u>Leases</u>

#### **Operating Leases**

HomeSafe conducts its operations from facilities throughout Palm Beach County that are leased under non-cancellable operating leases expiring at various dates through 2025. The leases require various minimum monthly rental payments, plus proportional common area maintenance costs on certain leases. HomeSafe has elected a package or practical expedients whereby non-lease components are not separated from the lease component and proportional common area maintenance costs are included in the lease component. Total operating lease expense was \$125,030 and is included the statement of functional expense with rent.

Operating right-of-use assets as of June 30, 2023, consisted of the following:

Office space Less accumulated amortization	\$	291,946 114,107
Total operating right-of-use assets	\$	177,839
Operating lease obligations as of June 30, 2023, consisted of the following	:	
Office space Less current portion	\$	180,425 122,937
Non-current portion	<u>\$</u>	57,488

Operating lease expense for the year ended June 30, 2023, consisted of the following:

		Finance	
	<u>Amortization</u>	<u>Charges</u>	<u>Total</u>
Office space	<u>\$ 114,106</u>	<u>\$ 10,924</u>	\$ 125,030

The lease discount for the office space locations has been calculated using interest rates ranging from 4.75% to 6.25%, which approximates the incremental borrowing rate of HomeSafe at the time the leases were signed.

The weighted average lease term for the operating leases is 1.58 years. The weighted average discount rate for the operating lease is 5.43%

Undiscounted future lease payments under operating leases as of June 30, 2023, are as follows:

Period Ended <u>June 30.</u>	
2024 2025 2026	\$ 129,237 51,081 7,869
Less discount to present value	188,187 <u>7,762</u>
Present value of future lease payments Less current portion	180,425 <u>122,937</u>
Non-current portion	<u>\$ 57,488</u>

#### For the Year Ended June 30, 2023

#### 10. Beneficial Interest in Trusts

HomeSafe has been named the remainder beneficiary of various charitable remainder trusts. Each of the charitable remainder trusts provides for the periodic payment of distributions of trust assets to the grantor's beneficiaries during their lifetime. Upon the death of the beneficiaries, a percentage of the remaining principal in the trusts will be distributed to HomeSafe.

HomeSafe is also the income beneficiary of a perpetual trust, whose assets are held by the Community Foundation for Palm Beach and Martin Counties (the "Foundation") as an endowed component fund ("Fund"). Under the terms of the Fund, the Foundation's Board of Directors has a variance power to modify any restriction or condition on the distribution of funds for any specific charitable purpose or to specified organizations, if in their sole judgement (without the approval of any trustee, custodian, or agent), such restriction or conditions becomes, in effect, unnecessary, incapable of fulfillment or inconsistent with the charitable needs of the community or the area served by the Foundation. The Fund is subject to the Foundation's investment and spending policies. During the year ended June 30, 2023, HomeSafe did not receive any distributions from the Fund.

HomeSafe reports the fair value of the beneficial interest in charitable remainder trusts in the statement of financial position at the expected future cash flows discounted at rates ranging from 7.50% to 9.00%. The expected future cash flow is based on the fair market value of the trusts' principal as of June 30, 2023, along with the life expectancies of the income beneficiaries. HomeSafe reports the fair value of the beneficial interest in the Fund in the statement of financial position at the amount reported to HomeSafe by the Foundation. Changes in the value of beneficial interest in trusts have been reported in the statement of activities as increases (decreases) in net assets with donor restrictions.

#### 11. Line of Credit

HomeSafe has a \$700,000 secured line of credit extended by a local bank. The line of credit is secured by a mortgage on HomeSafe's property located in Palm Beach County, Florida and is due and payable on June 17, 2024. The line of credit carried interest on the unpaid principal balance at the bank's prime loan rate, or 8.25% as of June 30, 2023. There was no outstanding balance on the line of credit as of June 30, 2023.

#### 12. Note Payable

Note payable as of June 30, 2023 consists of a note due to an insurance premium finance company requiring monthly payments of principal and interest. The note is unsecured and requires 11 monthly installments of \$54,944, including principal and interest at a rate of 6.95%. The note matures on May 1, 2024.

#### 13. Contingencies

HomeSafe is currently receiving, and has received in the past, grants, Medicaid, and other third-party reimbursement funds, which are subject to special compliance audits by the grantor and other agencies that provided these reimbursements. These audits may result in disallowed expense amounts.

#### For the Year Ended June 30, 2023

#### 13. Contingencies, continued

Disallowed amounts, if any, constitute a contingent liability of HomeSafe. HomeSafe believes any contingent liabilities that may exist are not material, and, therefore, are not reflected in the financial statements.

#### 14. Net Assets with Donor Restrictions

Unexpended net assets with donor restrictions as of June 30, 2023 were as follows:

Subject to expenditures for a specific purpose: HomeSafe programs Capital campaign	\$ 289,455 2,115,027
Total purpose restricted	2,404,482
Pledges receivable for a specific time then purpose: Pledges receivable (Capital campaign) Pledges receivable (Endowment)	\$ 1,518,119 3,124,679
Subject to the passage of time: Beneficial interest in trusts	71,413
Total time restricted	4,714,211
Subject to endowment spending policy and appropriation: Expressive Arts Endowment HomeSafe Endowment – Operations Endowment Jim Moran Endowment (Pond Place) Sylvester Foundation fbo HomeSafe, Inc. – Program Endowment Sylvester Foundation fbo HomeSafe, Inc. – Plant, Property & Equipment Endowment	\$ 455,460 4,531 236,728 21,641 21,495
Total endowed restricted	739,855
Perpetual in nature: HomeSafe Endowment – Operations Endowment Sylvester Foundation fbo HomeSafe, Inc. – Program Endowment Sylvester Foundation fbo HomeSafe, Inc. – Plant, Property & Equipment Endowment Beneficial interest in trust	\$ 600,000 1,075,000 1,075,000 50,000
Total perpetual restricted	2,800,000
Total net assets with donor restrictions	<u>\$ 10,658,548</u>

#### For the Year Ended June 30, 2023

#### 14. Net Assets with Donor Restrictions, continued

In October 2017, HomeSafe sold its Sylvester Family Campus (the "Facility") for \$10,500,000. The Facility was originally developed with restricted funds that, in accordance with FASB ASU, 2016-14, *Not-for-Profit Entities*, were deemed satisfied once the Facility was completed and placed in service. However, in order to sell the Facility, the donor was required to terminate a previously recorded Declaration of Restrictions, and agree to various terms that allow HomeSafe to acquire and develop one or two replacement campuses. The proceeds from this sale are deposited in a separate account and are reported as net assets with donor restrictions in the statement of financial position. In accordance with ASU 2016-14, once new facilities are placed in service the related restrictions will be deemed satisfied, even though the new facility will still be subject to the terms of the agreement.

#### 15. Endowments

HomeSafe's endowments consist of several individual funds established for a variety of purposes. The endowments are donor-restricted to be held for a specific purpose or in perpetuity and earnings on the endowments are restricted based on the donors' intent. FASB ASC 958, *Not-for-Profit Entities*, provides guidance on the net asset classification of donor-restricted endowment funds for a not-for-profit organization that is subject to an enacted version of the Uniform Prudent Management of Institutional Funds Act of 2006 (UPMIFA) and improves disclosures about an organization's endowment funds (both donor-restricted endowment funds and Board-designated endowment funds), whether or not the organization is subject to UPMIFA.

The State of Florida adopted the Florida Uniform Prudent Management of Institutional Funds Act (FUPMIFA), which became effective July 1, 2012, and provides a) consistent investment and spending standards to all forms of charitable funds, b) strengthens the concept of prudent investing, c) abandons historic dollar value as a floor for expenditures and provides more flexibility to the organization in making decisions about whether to expend any portion of an endowment fund, and d) provides a process for the release or modification of restrictions on a gift instrument. The adoption by HomeSafe of the provisions of the new law did not have a significant change in its management and investment policies of endowments.

As a result of this standard, HomeSafe classifies as net assets restricted in perpetuity (a) the original value of gifts donated to the permanent endowment, (b) the original value of subsequent gifts to the permanent endowment, and (c) accumulations to the permanent endowment made in accordance with the direction of the applicable donor gift instrument at the time the accumulation is added to the fund.

HomeSafe has adopted conservative investment and spending policies for endowment assets that attempt to provide a predictable stream of funding to programs supported by its endowments, while seeking to maintain the purchasing power of the endowment assets. Under this policy, the endowment assets are invested in a manner that is intended to produce results while assuming a moderate level of investment risk.

To satisfy its long-term rate-of-return objectives, HomeSafe relies on a total return strategy in which investment returns are achieved through both capital appreciation (realized and unrealized) and current yield (interest and dividends). HomeSafe utilizes the services of a financial advisor who provides input into the investment strategy policy.

HomeSafe's annual appropriations are determined at the discretion of the Board of Directors unless specific instructions are provided by the endowment donors.

#### For the Year Ended June 30, 2023

#### 15. Endowments, continued

The changes in endowment net assets for the year ended June 30, 2023 are as follows:

Endowment net assets, beginning	\$ 2,467,034
Investment return:	
Contributions	750,000
Investment income	66,762
Investment expenses	(20,374)
Realized and change in unrealized losses	226,435
Appropriation for expenditure	
Endowment net assets, ending	<u>\$ 3,489,857</u>

#### 16. Retirement Plan

Eligible employees of HomeSafe may participate in an Internal Revenue Code 403(b) retirement savings plan. In addition to employee deferrals, the plan also allows for HomeSafe to make discretionary matching contributions to eligible participants. HomeSafe contributed \$206,593 to this plan during the year ended June 30, 2023, which is included in employee benefits in the statement of functional expenses.

HomeSafe offers certain executive employees selected by the Board of Directors a deferred compensation plan created in accordance with Internal Revenue Code Section 457(b). The plan permits the Board of Directors to approve discretionary contributions for selected executives and to defer such amounts on their behalf under the plan. For the year ended June 30, 2023 the Board of Directors did not approve any discretionary contributions.

In addition, covered employees may defer additional amounts through salary reduction agreements. Both HomeSafe contributions and covered employee contributions are subject to statutory limits. All deferred compensation under the plan is not available to covered employees until: a) reach the age of 60; b) termination; c) death; or d) an unforeseeable emergency. All amounts of compensation deferred under the plan, all property, and rights purchased with those amounts, and all income attributable to those amounts, property or rights are (until paid or made available to the covered employee or other beneficiary) solely the property and rights of the HomeSafe, subject to the claims of the HomeSafe's creditors.

#### 17. Related Party Transaction


HomeSafe contracted with a construction company of which a HomeSafe Board Member is the President. Capital construction payments made by HomeSafe in connection with this arrangement totaled approximately \$1,337,000 for the year ended June 30, 2023.

This related party transaction incorporates the usual and customary terms offered by other vendors for such construction costs, is periodically analyzed for reasonableness, and is undertaken with approval and consent of HomeSafe's Board of Directors.

For the Year Ended June 30, 2023

#### 18. Subsequent Events

HomeSafe has evaluated subsequent events through December 28, 2023, which is the date the financial statements were available to be issued, and determined there were no further disclosures required to be presented in these financial statements.



### Holyfield & Thomas, LLC

Certified Public Accountants & Advisors

125 Butler Street • West Palm Beach, FL 33407 (561) 689-6000 • Fax (561) 689-6001 • www.holyfieldandthomas.com

# INDEPENDENT AUDITOR'S REPORT ON INTERNAL CONTROL OVER FINANCIAL REPORTING AND ON COMPLIANCE AND OTHER MATTERS BASED ON AN AUDIT OF FINANCIAL STATEMENTS PERFORMED IN ACCORDANCE WITH GOVERNMENT AUDITING STANDARDS

To the Board of Directors
The Children's Place at Home Safe, Inc.
Lake Worth, Florida

We have audited, in accordance with the auditing standards generally accepted in the United States of America and the standards applicable to financial audits contained in *Government Auditing Standards*, issued by the Comptroller General of the United States, the financial statements of The Children's Place at Home Safe, Inc. (d/b/a "HomeSafe") which comprise the statement of financial position as of June 30, 2023, and the related statements of activities, cash flows, and functional expenses for the year then ended, and the related notes to the financial statements, and have issued our report thereon dated December 28, 2023.

#### Report on Internal Control Over Financial Reporting

In planning and performing our audit of the financial statements, we considered The Children's Place at Home Safe, Inc.'s internal control over financial reporting (internal control) as a basis for designing audit procedures that are appropriate in the circumstances for the purpose of expressing our opinion on the financial statements, but not for the purpose of expressing an opinion on the effectiveness of The Children's Place at Home Safe, Inc.'s internal control. Accordingly, we do not express an opinion on the effectiveness of The Children's Place at Home Safe, Inc.'s internal control.

A deficiency in internal control exists when the design or operation of a control does not allow management or employees, in the normal course of performing their assigned functions, to prevent, or detect and correct misstatements on a timely basis. A material weakness is a deficiency, or a combination of deficiencies, in internal control, such that there is a reasonable possibility that a material misstatement of the entity's financial statements will not be prevented, or detected and corrected on a timely basis. A significant deficiency is a deficiency or a combination of deficiencies, in internal control that is less severe than a material weakness, yet important enough to merit attention by those charged with governance.

Our consideration of internal control was for the limited purpose described in the first paragraph of this section and was not designed to identify all deficiencies in internal control that might be material weaknesses or significant deficiencies. Given these limitations, during our audit we did not identify any deficiencies in internal control that we consider to be material weaknesses. However, material weaknesses or significant deficiencies may exist that have not been identified.

#### Report on Compliance and Other Matters


Holyfield & Thomas, LLC

As part of obtaining reasonable assurance about whether The Children's Place at Home Safe, Inc.'s financial statements are free of material misstatement, we performed tests of its compliance with certain provisions of laws, regulations, contracts, and grant agreements, noncompliance with which could have a direct and material effect on the financial statements. However, providing an opinion on compliance with those provisions was not an objective of our audit, and accordingly, we do not express such an opinion. The results of our tests disclosed no instances of noncompliance or other matters that are required to be reported under *Government Auditing Standards*.

#### Purpose of this Report

The purpose of this report is solely to describe the scope of our testing of internal control and compliance and the results of that testing, and not to provide an opinion in the effectives of The Children's Place at Home Safe, Inc.'s internal control or on compliance. This report is an integral part of an audit performed in accordance with *Government Auditing Standards* in considering The Children's Place at Home Safe, Inc.'s internal control and compliance. Accordingly, this communication is not suitable for any other purpose.

West Palm Beach, Florida December 28, 2023



### Holyfield & Thomas, LLC

Certified Public Accountants & Advisors

125 Butler Street • West Palm Beach, FL 33407 (561) 689-6000 • Fax (561) 689-6001 • www.holyfieldandthomas.com

# INDEPENDENT AUDITOR'S REPORT ON COMPLIANCE FOR EACH STATE PROJECT AND ON INTERNAL CONTROL OVER COMPLIANCE REQUIRED BY CHAPTER 10.650, RULES OF THE AUDITOR GENERAL

To the Board of Directors of The Children's Place at Home Safe, Inc. Lake Worth, Florida

#### Report on Compliance for Each State Project

We have audited The Children's Place at Home Safe, Inc.'s (a nonprofit organization) compliance with the types of compliance requirements described in the Department of Financial Services' *State Projects Compliance Supplement*, that could have a direct and material effect on each of The Children's Place at Home Safe, Inc.'s State projects for the year ended June 30, 2023. The Children's Place at Home Safe, Inc.'s State projects are identified in the summary of auditor's results section of the accompanying schedule of findings and questioned costs.

#### Management's Responsibility

Management is responsible for compliance with State statutes, regulations, and the terms and conditions of its State projects applicable to its State projects.

#### **Auditor's Responsibility**

Our responsibility is to express an opinion on compliance for each of The Children's Place at Home Safe, Inc.'s State projects based on our audit of the types of compliance requirements referred to above. We conducted our audit of compliance in accordance with auditing standards generally accepted in the United States of America; the standards applicable to financial audits contained in *Government Auditing Standards*, issued by the Comptroller General of the United States; and Chapter 10.650, *Rules of the Auditor General*, require that we plan and perform the audit to obtain reasonable assurance about whether noncompliance with the types of compliance requirements referred to above that could have a direct and material effect on a State project occurred. An audit includes examining, on a test basis, evidence about The Children's Place at Home Safe, Inc.'s compliance with those requirements and performing such other procedures as we considered necessary in the circumstances.

We believe that our audit provides a reasonable basis for our opinion on compliance for State project. However, our audit does not provide a legal determination of The Children's Place at Home Safe, Inc.'s compliance.

#### **Opinion on Each State Project**

In our opinion, The Children's Place at Home Safe, Inc. complied, in all material respects, with the types of compliance requirements referred to above that could have a direct and material effect on each of its State projects for the year ended June 30, 2023.

#### **Report on Internal Control Over Compliance**

Management of The Children's Place at Home Safe, Inc. is responsible for establishing and maintaining effective internal control over compliance with the types of compliance requirements referred to above. In planning and performing our audit of compliance, we considered The Children's Place at Home Safe, Inc.'s internal control over compliance with the types of requirements that could have a direct and material effect on each State project to determine the auditing procedures that are appropriate in the circumstances for the purpose of expressing an opinion on compliance for each State project and to test and report on internal control over compliance in accordance with Chapter 10.650, *Rules of the Auditor General*, but not for the purpose of expressing an opinion on the effectiveness of internal control over compliance. Accordingly, we do not express an opinion on the effectiveness of The Children's Place at Home Safe, Inc.'s internal control over compliance.

A deficiency in internal control over compliance exists when the design or operation of a control over compliance does not allow management or employees, in the normal course of performing their assigned functions, to prevent, or detect and correct, noncompliance with a type of compliance requirement of a State project on a timely basis. A material weakness in internal control over compliance is a deficiency, or combination of deficiencies, in internal control over compliance, such that there is a reasonable possibility that material noncompliance with a type of compliance requirement of a State project will not be prevented, or detected and corrected, on a timely basis. A significant deficiency in internal control over compliance is a deficiency, or a combination of deficiencies, in internal control over compliance with a type of compliance requirement of a State project that is less severe than a material weakness in internal control over compliance, yet important enough to merit attention by those charged with governance.

Our consideration of internal control over compliance was for the limited purpose described in the first paragraph of this section and was not designed to identify all deficiencies in internal control over compliance that might be material weaknesses or significant deficiencies. We did not identify any deficiencies in internal control over compliance that we consider to be material weaknesses. However, material weaknesses may exist that have not been identified.

The purpose of this report on internal control over compliance is solely to describe the scope of our testing of internal control over compliance and the results of that testing based on the requirements of the Chapter 10.650, Rules of the Auditor General. Accordingly, this report is not suitable for any other purpose.

West Palm Beach, Florida December 28, 2023

Holyfield & Thomas, LLC

# THE CHILDREN'S PLACE AT HOME SAFE, INC. d/b/a HOMESAFE SCHEDULE OF FINDINGS AND QUESTIONED COSTS

#### For the Year Ended June 30, 2023

#### <u>SECTION I – SUMMARY OF AUDITOR'S RESULTS</u>

Financial Statements

Type of auditor's report issued:

Unmodified

Internal control over financial reporting:

Material weakness(es) identified?

Significant deficiency(ies) identified?

No
None reported

Noncompliance material to financial statements noted?

State Projects

Internal control over State projects:

Material weakness(es) identified?

Significant deficiency(ies) identified?

None reported

Type of auditor's report issued on compliance on State projects:

Unmodified

Any audit findings disclosed that are required to be reported in

accordance with Chapter 10.650, Rules of the Auditor General?

Identification of State projects:

State projects: Department of Children and Families

State CFSA Number 60.074
Name of State Project: Out-of-Home Supports

Dollar Threshold used to distinguish between

type A and type B projects: \$750,000

# THE CHILDREN'S PLACE AT HOME SAFE, INC. d/b/a HOMESAFE SCHEDULE OF FINDINGS AND QUESTIONED COSTS

For the Year Ended June 30, 2023

#### SECTION II - FINANCIAL STATEMENT FINDINGS

There are no findings reported for the year ended June 30, 2023.

#### SECTION III – STATE PROJECT FINDINGS AND QUESTIONED COSTS

There are no findings or questioned costs for the year ended June 30, 2023.

#### **CORRECTIVE ACTIION PLAN**

There is no corrective action plan required, as there are no findings or question costs reported for the year ended June 30, 2023.

#### PRIOR YEAR FINDINGS AND QUESTIONED COSTS

There were no prior audit findings or questioned costs for the year ended June 30, 2022, relative to State projects requiring action on the part of the auditee for that fiscal year.



# THE CHILDREN'S PLACE AT HOME SAFE, INC. d/b/a HOMESAFE SCHEDULE OF EXPENDITURES OF STATE FINANCIAL ASSISTANCE

#### For the Year Ended June 30, 2023

State Grantor Pass-through Grantor Program or Project Title	CFSA Number	Award Number	Total Expenditures
Department of Children and Families			
Pass-through ChildNet – Broward County: Out-of-Homes Support	60.074	TCP22RGC	\$ 602,352
Pass-through ChildNet – Palm Beach County: Out-of-Homes Support	60.074	TCP22RGC	232,288
Pass-through Children's Services Council: Out-of-Homes Support	60.074	609, 648	211,898
Pass-through Citrus Family Care Network: Out-of-Homes Support	60.074	20-18	161,547
Pass-through Partnership for Strong Families: Out-of-Homes Support	60.074	None	55,189
Pass-through Community Based Care of Brevard: Out-of-Homes Support	60.074	OHC2213	62,374
Pass-through Family Support Services of Suncoast: Out-of-Homes Support	60.074	RA-024-TCPHS	12,484
Total Department of Children and Families			1,338,132
Total expenditures of state projects			\$ 1,338,132

## THE CHILDREN'S PLACE AT HOME SAFE, INC. d/b/a HOMESAFE NOTES TO SCHEDULE OF EXPENDITURES OF STATE FINANCIAL ASSISTANCE

#### For the Year Ended June 30, 2023

#### 1. Basis of Presentation

The accompanying Schedule of Expenditures of State Financial Assistance (the "Schedule") includes the state financial assistance activity of The Children's Place at Home Safe, Inc. under projects of the state government for the year ended June 30, 2023. The information in this Schedule is presented in accordance with the requirements of Chapter 10.650, *Rules of the Auditor General*. Because the Schedule presents on a selected portion of the operations of The Children's Place at Home Safe, Inc., it is not intended to and does not present the financial position, changes in net assets, or cash flows of The Children's Place at Home Safe, Inc.

#### 2. Summary of Significant Accounting Policies

Expenditures reported on the Schedule are reported on the accrual basis of accounting. Such expenditures are recognized following the cost principles contained in Chapter 10.650, *Rules of the Auditor General*, wherein certain types of expenditures are not allowable or are limited as to reimbursement, as applicable.

#### 3. Contingency

The grants and contracts revenue received are subject to audits and adjustments. If any expenditures or expenses are disallowed by the grantor agencies as a result of such an audit, any claim for reimbursement to the grantor agencies would become a liability of The Children's Place at Home Safe, Inc. In the opinion of management, all grant and contract expenditures are in compliance with the terms of the grant/contract agreements and applicable state laws and other applicable regulations.